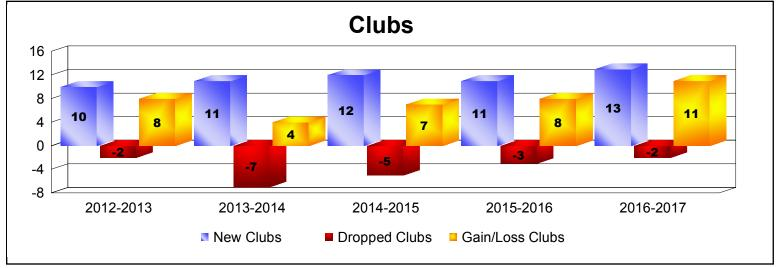
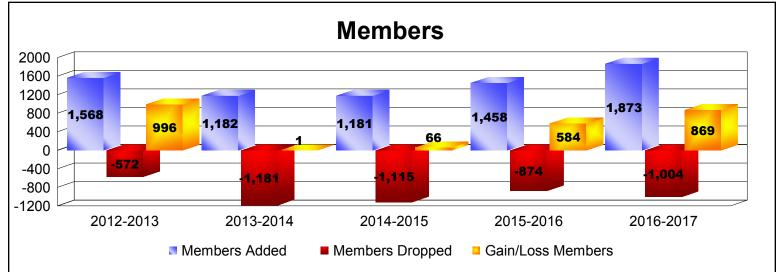
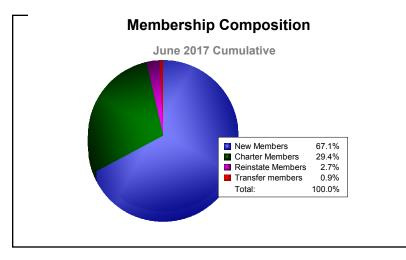
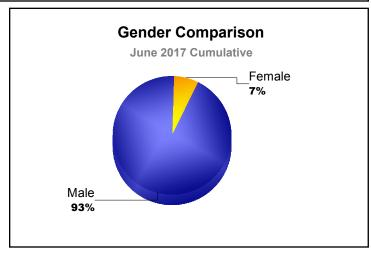
District 324A2 As of June 2017 Cumulative

Year	New Clubs	Dropped Clubs	Gain/ Loss Clubs	New Members	Charter Members	Reinstate Members	Transfer Members	Total Member Added	Total Members Dropped	Gain/ Loss Members
2012-2013	10	-2	8	1212	283	70	3	1568	-572	996
2013-2014	11	-7	4	704	386	87	5	1182	-1181	1
2014-2015	12	-5	7	693	408	45	35	1181	-1115	66
2015-2016	11	-3	8	1081	320	33	24	1458	-874	584
2016-2017	13	-2	11	1257	550	50	16	1873	-1004	869
Average	11	-4	8	989	389	57	17	1452	-949	503









MBR0065 Page 1 of 1 7/21/2017 12:50:25PM